CODICE CR1018109 MODELLO Q90PF/ED150 SERIE QUEEN 9

Project	
Rev.:	
Zone:	
Location:	



# **GENERAL CHARACTERISTICS**

It is the choice of those who need maximum strength and power. Queen9 is distinguished by its 900 mm depth, a 20/10-thick work surface, double-crown burners, and the use of elegant stainless steel with a Scotch Brite finish.

Details that not only offer maximum functionality and aesthetics, but also take into account the practical and ergonomic needs of those who work.

The extreme freedom of composition allows top models to be combined with accessorizable oven and neutral base units, even with hygienic finishes.

With more than 350 models immediately available in the catalog, Queen9 is already ready to start giving its best.

In addition, all equipment that makes up a Queen9 kitchen is certified in compliance with international standards, including CE, GAR, AGA and others.



#### **TECHNICAL SPECIFICATIONS**

Stainless steel outer shells and feet.

Height of the work surface adjustable from 840 to 900 mm. Tops with a thickness of 2 mm.

AISI 304 stainless steel tanks with AISI 316 bottom.

Water loading by means of 2 solenoid valves, with the possibility of loading cold or hot water.

Frontal drain by means of 2" chrome-plated brass faucet.

Gas version: heating by means of 2 AISI 304 steel burners, positioned at the bottom of the vessel (direct heating) or in the cavity (indirect heating). Indirect electric version: heating with 2 sets of armoured heating elements positioned inside the cavity.

Direct electric version: heating by means of 3 stainless steel heating elements positioned externally on the bottom of the container.

Stainless steel tank with aisi 316 bottom

Possibility of hot or cold water loading

Equipment certified for low voltage directive 2014/35/EU according to the international CB scheme.

Thanks to the jet-proofing certification (IPX5) obtained through specific tests, knobs and under-knobs can be washed at the end of the working day without compromising functionality and safety.

The front bar is a comfortable foothold for the cook; it keeps a safe distance from the worktop and thus protects against accidental collisions with what is resting on the worktops and at the same time the handles.

Tel. +39 0437 855411 Fax +39 0437 855444 info@baronprofessional.com www.baronprofessional.com



CODICE CR1018109

MODELLO Q90PF/ED150 SERIE QUEEN 9 Project ..... Rev.: ..... Zone: ..... Location: .....



# **Technical Information**

SPECIFICATION	DATA
MATERIAL	CR1018109
DEFINITION	Q90PF/ED150 PENTOLA EL.M80 DIR.150 LT
COMMERCIAL LINE	QUEEN
SUPPLY	ELECTRICS
DIM. WIDTH	800 mm
DIM. PRODUCTIVITY	900 mm
DIM. HEIGHT	870 mm
NETWEIGHT	116 Kg
VOLUME (net)	0.626
PACKAGE LENGTH	1070 mm
PACKAGE WIDTH	840 mm
PACKAGING HEIGHT	1240 mm
PACKAGE VOLUME	1,115 m3
GROSS PACKING WEIGHT	134 Kg
STANDARD POWER SUPPLY	380-415V 3N
FREQUENCY	50-60 Hz
ELECTRICAL POWER	12 kW
IP GRADE	IPX5
CAPACITY	150
CERTIFIED MODEL	Q90PF/ED150

Tel. +39 0437 855411 Fax +39 0437 855444



Project ..... Rev.: ..... Zone: ..... Location: .....

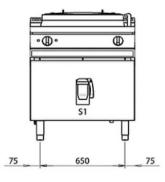


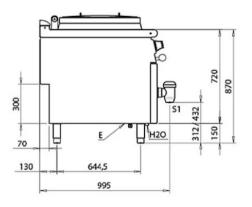
CODICE CR1018109 MODELLO Q90PF/ED150 SERIE

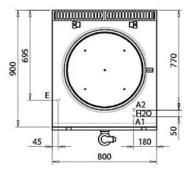
QUEEN 9

SCHEMA DI INSTALLAZIONE - INSTALLATION DIAGRAM - INSTALLATIONSPLAN - SCHÉMA D'INSTALLATION -ESQUEMA DE INSTALACION -INSTALLATIESCHEMA - IINSTALLATIONSRITNINGAR

MISURE IN mm - DIMENSIONS IN mm - ABMESSUNGEN IN mm MESURES EN mm - MEDIDAS EN mm - MATEN IN mm







Q90PF/ED ...

Legenda - Legende - Key - Légende - Leyenda - Legenda

- Attacchi arrivo acqua Wasseranschluss Water inlet Arrivée eau Union de agua Wateraansluiting A1 = Calda Heiss Warm Chaude Caliente Warm EN ISO 228-1 G 3/4 A2 = Fredda Kalt Could Froid Frá Koude EN ISO 228-1 G 3/4 Pressacavo entrata linea elettrica Sopfbuchse Electric cable stress relief Presse étoupe de cáble él. Elektrische kabelwartel Scarico acqua Wasserablauf Water outlet Vidange de l'eau Desaguadero -Wateraftaansluiting 2" H20 Ε
- S1

14



CODICE CR1018109 MODELLO Q90PF/ED150 SERIE QUEEN 9

# PRODUCT'S RANGE PLUS



Indirect pots with automatic cavity condensate drain valve The valve has a dual function - recharges the pressure inside the interspace - allows automatic water condensate discharge



Stainless steel tank with aisi 316 bottom



Possibility of hot or cold water loading

**Baron professional** Ali Group srl

Via del Boscon, 424 32100 Belluno - Italy Tel. +39 0437 855411 Fax +39 0437 855444 info@baronprofessional.com www.baronprofessional.com



Project ..... Rev.: ..... Zone: ..... Location: .....



CODICE CR1018109 MODELLO Q90PF/ED150 SERIE QUEEN 9 Project ..... Rev.: ..... Zone: .... Location: ....



### ACCESSORIES

CODE	MODELLO	DESCRIZIONE
MA97347000	9C5	COLANDER BASKET
MA97348000	9CV5	VEGETABLE STRAINER BASKET FOR POT
MA97350900	9C10	COLANDER BASKET
MA97351000	9C15	COLANDER BASKET
MA97352000	9CV10	VEGETABLE STRAINER BASKET FOR POT
MA97353000	9CV15	VEGETABLE STRAINER BASKET FOR POT
MA97354000	9-110	FUNNEL FOR POT DISCHARGE
MA97355000	9- <b> </b> 15	FUNNEL FOR POT DISCHARGE
MA97349000	9-15	POWDER DISCHARGE INSTALLATION-50 Lt. HOLES Ø 10-15-36 MM

Tel. +39 0437 855411 Fax +39 0437 855444 info@baronprofessional.com www.baronprofessional.com

